


















BIG ON FEATURES. SMALL ON PRICE. ~ 2019-20 CATALOG







## **STAINLESS STEEL SINKS**

**UNDERMOUNT SINKS** 2 DROP-IN SINKS 10



## **VITREOUS CHINA SINKS**

SINKS 12





BATH LAVATORY VESSEL FAUCETS 14 KITCHEN / BAR FAUCETS 18

## **SHOWERS / BATH HARDWARE**

**SHOWERS** 21 BATH HARDWARE COLLECTIONS 22



PH: 877.733.1098 | FX: 708.234.1351 | order@LenovaSinks.com



## 16 Gauge 1/4" Radius Hand Made Sink









A-SS-02



A-CB-01



G3S2818

## **S-SS-S2818-14RI-16** 2**8**" x 18" x 9"

#### **FEATURES**

- 1. 16 Gauge
- 2. 304 Type Stainless Steel
- 3. Brushed Satin Finish
- 4. Fully Undercoated
- 5. Insulated Rubber Pad





A-SS-01



A-SS-02



A-CB-01





G3D3120B G3D3120S

## **S-SS-D3120L-14RI-16** 31.5" x 20" x 9/8"

#### **FEATURES**

- 1. 16 Gauge
- 2. 304 Type Stainless Steel
- 3. Brushed Satin Finish
- 4. Fully Undercoated
- 5. Insulated Rubber Pad

Reverse Sink S-SS-D3120R-14Ri-16 (Big Bowl on Right) is available.



## 16 Gauge 1/4" Radius Hand Made Sink





A-SS-01



A-SS-02



A-CB-01



G3S3118

### S-SS-S3118-14RI-16

31" x 17 <sup>15</sup>/<sub>16</sub>" x 9"

#### **FEATURES**

- 1. 16 Gauge
- 2. 304 Type Stainless Steel3. Brushed Satin Finish
- 4. Fully Undercoated
- 5. Insulated Rubber Pad





A-SS-01



A-SS-02



A-CB-01



G3D3118

## S-SS-D3118-14RI-16

31" x 18" x 9"

#### **FEATURES**

- 1. 16 Gauge
- 2. 304 Type Stainless Steel3. Brushed Satin Finish
- 4. Fully Undercoated
- 5. Insulated Rubber Pad









A-SS-02



A-CB-01



G3S2318

## S-SS-S2318-14RI-16

23" x 18" x 9"

#### **FEATURES**

- 1. 16 Gauge
- 2. 304 Type Stainless Steel
  3. Brushed Satin Finish
- 4. Fully Undercoated
- 5. Insulated Rubber Pad





A-SS-01



A-SS-02



A-CB-01

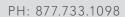


G3D3118

### S-SS-S1816-14RI-16 18" x 16" x 9"

- 1. 16 Gauge
- 2. 304 Type Stainless Steel
- 3. Brushed Satin Finish
- 4. Fully Undercoated
- 5. Insulated Rubber Pad





## 16 Gauge Zero Radius Hand Make Sink





A-SS-01



A-SS-02



A-CB-01



G3S3118

## S-SS-S3118-0RI-16

31" x 18" x 9"

#### **FEATURES**

- **1.** 1**6** Gauge
- 304 Type Stainless Steel
   Brushed Satin Finish
- **4.** Fully Undercoated
- **5.** Insulated Rubber Pad





A-SS-01



A-SS-02



A-CB-01



G3D3118

## S-SS-D3118-0RI-16

31" x 18" x 9"

#### **FEATURES**

- **1.** 1**6** Gauge
- **2.** 304 Type Stainless Steel
- 3. Brushed Satin Finish
- **4.** Fully Undercoated
- 5. Insulated Rubber Padd





A-SS-01



A-SS-02



A-CB-01



G3S2318

## S-SS-S2318-0RI-16

23" x 18" x 9"

#### **FEATURES**

- **1.** 1**6** Gauge
- **2.** 304 Type Stainless Steel
- 3. Brushed Satin Finish
- 4. Fully Undercoated
- 5. Insulated Rubber Pad





A-SS-01



A-SS-02



A-CB-01



G3D3118

## S-SS-S1816-0RI-16

18" x 16" x 9"

- **1.** 1**6** Gauge
- 2. 304 Type Stainless Steel
- 3. Brushed Satin Finish
- **4.** Fully Undercoated
- 5. Insulated Rubber Pad



## 18 Gauge 1/4" Radius Hand Made Sink





A-SS-01



A-SS-02



A-CB-01



G3S3118

### S-SS-S3118-14RI-18

31" x 17 15/16" x 9"

#### **FEATURES**

- 1. 18 Gauge
- 2. 304 Type Stainless Steel
- 3. Brushed Satin Finish
- 4. Fully Undercoated
- 5. Insulated Rubber Pad





A-SS-01



A-SS-02



A-CB-01



G3D3118

## S-SS-D3118-14RI-18

31" x 18" x 9"

#### **FEATURES**

- 1. 18 Gauge
- 2. 304 Type Stainless Steel
- 3. Brushed Satin Finish
- 4. Fully Undercoated
- 5. Insulated Rubber Padd





A-SS-01



A-SS-02



A-CB-01



G3S2318

## S-SS-S2318-14RI-18

23" x 18" x 9"

#### **FEATURES**

- 1. 18 Gauge
- 2. 304 Type Stainless Steel
- 3. Brushed Satin Finish
- 4. Fully Undercoated
- 5. Insulated Rubber Pad





A-SS-01



A-SS-02



A-CB-01



G3D3118

## **S-SS-S1816-14RI-18** 18" x 16" x 9"

- 1. 18 Gauge
- 2. 304 Type Stainless Steel
- 3. Brushed Satin Finish
- 4. Fully Undercoated
- 5. Insulated Rubber Pad



## **18 Gauge Zero Radius Hand Make Sink**





A-SS-01



A-SS-02



A-CB-01



G3S3118

## S-SS-S3118-0RI-18

31" x 18" x 9"

#### **FEATURES**

- 1. 18 Gauge
- 2. 304 Type Stainless Steel
- 3. Brushed Satin Finish
- 4. Fully Undercoated
- 5. Insulated Rubber Pad





A-SS-01



A-SS-02



A-CB-01



G3D3118

## S-SS-D3118-0RI-18

31" x 18" x 9"

#### **FEATURES**

- 1. 18 Gauge
- 2. 304 Type Stainless Steel
- 3. Brushed Satin Finish
- 4. Fully Undercoated
- 5. Insulated Rubber Padd





A-SS-01



A-SS-02



A-CB-01



G3S2318

## S-SS-S2318-0RI-18

23" x 18" x 9"

#### **FEATURES**

- 1. 18 Gauge
- 2. 304 Type Stainless Steel
- 3. Brushed Satin Finish
- 4. Fully Undercoated
- 5. Insulated Rubber Pad





A-SS-01



A-SS-02



A-CB-01



G3D3118

## S-SS-S1816-0RI-18

18" x 16" x 9"

- 1. 18 Gauge
- 2. 304 Type Stainless Steel
- 3. Brushed Satin Finish
- 4. Fully Undercoated
- 5. Insulated Rubber Pad







A-SS-01



A-SS-02



A-CB-01



G111

## **MODEL LD18114**

**31**" x 18" x 9"

- **FEATURES**1. 18 Gauge
  2. 304 Type Stainless Steel
- 3. Brushed Satin Finish
- 4. Fully Undercoated
- 5. Insulated Rubber Pad





A-SS-01



A-SS-02



A-CB-01



G112B

G112S



## MODEL LD18112L

31 ½" x 20 ¾" x 9"L/8"R

## MODEL LD18112R

31 1/4" x 20 3/4" x 8"L/9"R (Reverse sink - big bowl right)

#### **FEATURES**

- 1. 18 Gauge 2. 304 Type Stainless Steel 3. Brushed Satin Finish
- 4. Fully Undercoated
- 5. Insulated Rubber Pad









A-SS-02



A-CB-01




G507


## **MODEL LS18507**

**30**" x 18 " x 9"

- 1. 18 Gauge
- 2. 304 Type Stainless Steel
- 3. Brushed Satin Finish
- 4. Fully Undercoated 5. Insulated Rubber Pad













A-SS-01



A-SS-02



G304

## **MODEL LS18304**

23 %" x 17 ¾" x 9"

#### **FEATURES**

- 1. 18 Gauge
- 2. 304 Type Stainless Steel
- 3. Brushed Satin Finish
- 4. Fully Undercoated
- 5. Insulated Rubber Pad





A-SS-01



A-SS-02



## **MODEL LS18303**

23 ½" x 21" x 9"

#### **FEATURES**

- 1. 18 Gauge
- 2. 304 Type Stainless Steel
- 3. Brushed Satin Finish
- 4. Fully Undercoated
- 5. Insulated Rubber Pad





A-SS-01



A-SS-02



G161

## **MODEL LS18161**

16" x 16" x 8"

#### **FEATURES**

- 1. 18 Gauge
- 2. 304 Type Stainless Steel3. Brushed Satin Finish
- 4. Fully Undercoated
- 5. Insulated Rubber Pad





A-SS-01



A-SS-02



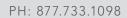
G151

### **MODEL LS18152**

15" x 12 %" x 7"

- 1. 18 Gauge
- 2. 304 Type Stainless Steel
- 3. Brushed Satin Finish
- 4. Fully Undercoated
- 5. Insulated Rubber Pad











A-SS-01



A-SS-02



A-CB-01



G111

## **MODEL LD16611**

32 1/4" x 18 1/2" x 9"

#### **FEATURES**

- 1. 16 Gauge
- 2. 304 Type Stainless Steel3. Brushed Satin Finish
- 4. Fully Undercoated
- 5. Insulated Rubber Pad





A-SS-01



A-SS-02



A-CB-01



G112B



G112S

## MODEL LD16612L

31 1/4" x 20 3/4" x 9"L/8"R

#### MODEL LD16612R

31 1/4" x 20 3/4" x 9"R/8"L (Reverse sink - big bowl right)

#### **FEATURES**

- 1. 16 Gauge
- 2. 304 Type Stainless Steel
- 3. Brushed Satin Finish
- 4. Fully Undercoated
- 5. Insulated Rubber Pad









A-SS-02



A-CB-01



### **MODEL LS16606** 31 1/2" x 18 1/2" x 9"

## **FEATURES**

- 1. 16 Gauge 2. 304 Type Stainless Steel
- 3. Brushed Satin Finish
- 4. Fully Undercoated
- 5. Insulated Rubber Pad



MODEL LS16606



SINKS







A-SS-01



A-SS-02

#### MODEL SS-TM-25820-3H

25½" × 22" × 8"

(3-hole)

#### MODEL SS-TM-25820-4H

25 1/8" x 22" x 8"

(4-hole)

#### **FEATURES**

- 1. 20 Gauge
- 2. 304 Type Stainless Steel
- 3. Brushed Satin Finish
- 4. Fully Undercoated
- 5. Insulated Rubber Pad







A-SS-01



A-SS-02

#### MODEL SS-TM-33720-3H

33" x 22" x 7"

(3-hole)

#### **MODEL SS-TM-33720-4H**

33" x 22" x 7" (4-hole)

#### **FEATURES**

- 1. 20 Gauge
- 2. 304 Type Stainless Steel
- 3. Brushed Satin Finish
- 4. Fully Undercoated
- 5. Insulated Rubber Pad







A-SS-01



A-SS-02

## MODEL SS-TM-33820-3H

33" x 22" x 8"

(3-hole)

## MODEL SS-TM-33820-4H

33" x 22" x 8"

(4-hole)

#### **FEATURES**

- 1. 20 Gauge
- 2. 304 Type Stainless Steel
- 3. Brushed Satin Finish
- 4. Fully Undercoated
- 5. Insulated Rubber Pad











A-SS-02

## MODEL SS-TM-33920-3H

33 1/8" x 22" x 9"/8"

(3-hole)

## MODEL SS-TM-33920-4H

33 1/8" × 22" × 9"/8"

(4-hole)

- 1. 20 Gauge
- 2. 304 Type Stainless Steel
- 3. Brushed Satin Finish
- 4. Fully Undercoated
- 5. Insulated Rubber Pad













A-SS-01



A-SS-02

#### MODEL SS-TM-25622-3H


25" x 22" x 6" (3-hole)

#### **MODEL SS-TM-25622-4H**

25" x 22" x 6" (4-hole)

#### **FEATURES**

- 1. 22 Gauge
- 2. 304 Type Stainless Steel
- 3. Brushed Satin Finish
- 4. Fully Undercoated
- 5. Insulated Rubber Pad











A-SS-02

A-SS-01

#### MODEL SS-TM-25D20-1H

25" x 22" x 9" 1-hole)

#### MODEL SS-TM-25D20-2H

25" x 22" x 9" (2-hole)

#### **FEATURES**

- 1. 22 Gauge
- 2. 304 Type Stainless Steel
- 3. Brushed Satin Finish
- 4. Fully Undercoated
- 5. Insulated Rubber Pad





A-SS-01



A-SS-02

## **MODEL SS-TM-15615**

 $15" \times 15" \times 5 \frac{1}{2}"$ 

#### **FEATURES**

- 1. 22 Gauge
- 2. 304 Type Stainless Steel
- 3. Brushed Satin Finish
- 4. Fully Undercoated
- 5. Insulated Rubber Pad







A-SS-01



A-SS-02

## MODEL SS-TM-33622-3H

33" x 22" x 6" (3-hole)

### **MODEL SS-TM-33622-4H**

33" x 22" x 6" (4-hole)

- 1. 22 Gauge
- 2. 304 Type Stainless Steel
- 3. Brushed Satin Finish
- 4. Fully Undercoated
- 5. Insulated Rubber Pad





MODEL PT-10W WHITE 20 ½ x 17 ½

#### **FEATURES**

Made of Top Quality Vitreous China Drains Sold Separately



MODEL UB-903W WHITE 20 1/4" x 15 1/4" x 7 3/4"



MODEL UB-904W WHITE

18 3/8" x 13 3/4" x 6"



MODEL UB-903W



MODEL UB-904W



PH: 877.733.1098

FX: 708.234.1351

order@LenovaSinks.com





MODEL UB-902W WHITE 16 ½" x 13 ¼" x 8"



**FEATURES**Made of Top Quality Vitreous China Drains Sold Separately



MODEL UB-901W WHITE
19 %" × 15 ¾" × 8"



**FEATURES**Made of Top Quality Vitreous China Drains Sold Separately

MODEL UB-901B BISQUE 19 3%" x 15 34" x 8"



**FEATURES**Made of Top Quality Vitreous China Drains Sold Separately









Show in Polished Chrome

## MODEL B480PC **POLISHED CHROME**

#### **MODEL B488SS** STAINLESS STEEL



A-SP-40PFC Polished Chrome With Overflow

Faucet Height: 63/4" Spout Height: 3" Spout Reach: 31/2"

#### **FEATURES**

- 1. Available in Brushed Nickel and Polished Chrome
- 2. No Lead Content
- 3. Top Quality Ceramic Cartridge Provides Drip Free and Durable Performance
- 4. Certified with cUPC and AB1953
- 5. Single Hole Mount



Show in Polished Chrome

## **MODEL B481SPC POLISHED CHROME**

### **MODEL B481SBN BRUSHED NICKEL**



Brushed Nickel

A-SP-06 Polished Chrome

Faucet Height: 12" Spout Height: 8" Spout Reach: 41/4"

#### **FEATURES**

- 1. Available in Brushed Nickel and Polished Chrome
- 2. No Lead Content
- 3. Top Quality Ceramic Cartridge Provides Drip Free and Durable Performance
- 4. Certified with cUPC and AB1953
- 5. Single Hole Mount



#### MODEL B488BK MATTE BLACK

Faucet Height: 6 3/4" Spout Height: 3" Spout Reach: 3 1/2"



A-SP-42PFBK Matte Black with Overflow

#### **FEATURES**

- 1. Available in Matte Black
- 2. No Lead Content
- 3. Top Quality Ceramic Cartridge Provides Drip Free and Durable Performance
- 4. Certified with cUPC and AB1953
- 5. Single Hole Mount



### MODEL B490PC **POLISHED CHROME**

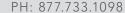
## **MODEL B490BN BRUSHED NICKEL**

Faucet Height: 9 Spout Height: 6 1/2" Spout Reach:

- 5" Handle Height:
- 4" Faucet Center: 4"

- 1. Available in Brushed Nickel and Polished Chrome
- 2. No Lead Content
- 3. Top Quality Ceramic Cartridge Provides Drip Free and Durable Performance
- 4. Certified with cUPC and AB1953
- 5. 4" Center
- 6. Come with pop up sink drain









MODEL B484SPC POLISHED CHROME

#### MODEL B484SBN BRUSHED NICKEL



A-SP-40PFC Polished Chrome With Overflow

Faucet Height: 7" Spout Height: 4 ½" Spout Reach: 5"

#### **FEATURES**

- 1. Available in Brushed Nickel and Polished Chrome
- 2. No Lead Content
- 3. Top Quality Ceramic Cartridge Provides Drip Free and Durable Performance
- 4. Certified with cUPC and AB1953
- 5. Single Hole Mount



MODEL B485SPC POLISHED CHROME

### MODEL B485SBN BRUSHED NICKEL



A-SP-06 Polished Chrome

Faucet Height: 11 ½" Spout Height: 9" Spout Reach: 6"

#### **FEATURES**

- 1. Available in Brushed Nickel and Polished Chrome
- 2. No Lead Content
- 3. Top Quality Ceramic Cartridge Provides Drip Free and Durable Performance
- 4. Certified with cUPC and AB1953
- 5. 3-Hole Mount



Show in Brushed Nickel

## MODEL B482SPC POLISHED CHROME

A-SP-05

Brushed Nickel

## MODEL B482SBN BRUSHED NICKEL



A-SP-**40PFC**Polished Chrome
With Overflow

Faucet Height: 7½" Spout Height: 4" Spout Reach: 3½"

#### **FEATURES**

- 1. Available in Brushed Nickel and Polished Chrome
- 2. No Lead Content
- 3. Top Quality Ceramic Cartridge Provides Drip Free and Durable Performance
- 4. Certified with cUPC and AB1953
- 5. Single Hole Mount



MODEL B483SPC POLISHED CHROME

### MODEL B483SBN BRUSHED NICKEL



A-SP-00 Polishe

A-SP-06 Polished Chrome

Faucet Height: 10¼" Spout Height: 7" Spout Reach: 5½"

- 1. Available in Brushed Nickel and Polished Chrome
- 2. No Lead Content
- 3. Top Quality Ceramic Cartridge Provides Drip Free and Durable Performance
- 4. Certified with cUPC and AB1953
- 5. Single Hole Mount







Faucet Height: 6" Spout Height: 3 ½" Spout Reach: 5 ½" Handle Height: 2 ½" Faucet Center: 6"

#### **FEATURES**

- 1. Available in Brushed Nickel and Polished Chrome
- 2. No Lead Content
- 3. Top Quality Ceramic Cartridge Provides Drip Free and Durable Performance
- 4. Certified with cUPC and AB1953
- 5. 3-Hole Mount



Faucet Height: 7 ½" Spout Height: 5 ½" Handle Height: 3" Faucet Center: 8"

#### **FEATURES**

- Available in Brushed Nickel and Polished Chrome
- 2. No Lead Content
- 3. Top Quality Ceramic Cartridge Provides Drip Free and Durable Performance
- 4. Certified with cUPC and AB1953
- 5. 3-Hole Mount



MODEL B502SPC POLISHED CHROME

MODEL B502SBN BRUSHED NICKEL



COMES WITH <u>FREE</u> BRASS POP-UP DRAIN Faucet Height: 9" Spout Height: 10" Spout Reach: 6" Faucet Center: 8"

#### **FEATURES**

- Available in Brushed Nickel and Polished Chrome
- 2. No Lead Content
- 3. Top Quality Ceramic Cartridge Provides Drip Free and Durable Performance
- 4. Certified with cUPC and AB1953
- 5. 3-Hole Mount



PH: 877.733.1098

FX: 708.234.1351

order@LenovaSinks.com





## MODEL B504PC POLISHED CHROME

## MODEL B504BN BRUSHED NICKEL



Faucet Height: 10" Spout Height: 6 ½" Spout Reach: 6 ½" Faucet Center: 8"

#### **FEATURES**

- 1. Available in Brushed Nickel and Polished Chrome
- 2. No Lead Content
- 3. Top Quality Ceramic Cartridge Provides Drip Free and Durable Performance
- 4. Certified with cUPC and AB1953
- 5. 3-Hole Mount



MODEL B520PC POLISHED CHROME


MODEL B520BN BRUSHED NICKEL

Spout Length: 9" Faucet Center: 8"

#### **FEATURES**

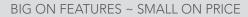
- 1. Available in Brushed Nickel and Polished Chrome
- 2. No Lead Content
- 3. Top Quality Ceramic Cartridge Provides Drip Free and Durable Performance
- 4. Certified with cUPC and AB1953
- 5. 3-Hole Wallmount





## MODEL B504BN





www.**LenovaSinks**.com





### MODEL K460BN BRUSHED NICKEL

## ONLY AVAILABLE IN BRUSHED NICKEL

Faucet Height: 18 ½" Spout Height: 3" Spout Reach: 9" Required Hole Measurement: 1 ¾"

#### **FEATURES**

- 1. Available in Brushed Nickel ONLY
- 2. No Lead Content
- 3. Top Quality Ceramic Cartridge Provides Drip Free and Durable Performance
- 4. Certified with cUPC and AB1953
- 5. Pull Out 2 Function Spray
- 6. User Friendly with 360° Swivel Spout
- 7. Single Hole Mount



## MODEL K470PC POLISHED CHROME

## MODEL K470BN BRUSHED NICKEL

Faucet Height: 16" Spout Height: 8 ½" Spout Reach: 9"

Required Hole Measurement: 1 % "

#### **FEATURES**

- 1. Available in Brushed Nickel ONLY
- 2. No Lead Content
- 3. Top Quality Ceramic Cartridge Provides Drip Free and Durable Performance
- 4. Certified with cUPC and AB1953
- 5. Pull Out 2 Function Spray
- 6. User Friendly with 360° Swivel
- 7. Single Hole Mount



### MODEL K479PC POLISHED CHROME

#### MODEL K479BN BRUSHED NICKEL

Faucet Height: 17-1/2" Spout Height: 9-3/4" Spout Reach: 8-1/2" Required Hole

Measurement: 1 <sup>3</sup>/8"

3 Function Spray Head


- 1. Available in Brushed Nickel and Polished Chrome
- 2. No Lead Content
- 3. Top Quality Ceramic Cartridge Provides Drip Free and Durable Performance
- 4. Certified with cUPC and AB1953
- 5. Pull Out 2 Function Spray
- 6. User Friendly with 360° Świvel Spout
- 7. Single Hole Mount

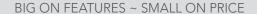


MODEL K470BN



MODEL K460BN









#### **MODEL K472BN BRUSHED NICKEL**

#### ONLY AVAILABLE IN **BRUSHED NICKEL**

Faucet Height: 18 1/4" Spout Height: 9 1/4" Spout Reach: 8 1/4" Required Hole Measurement: 1 3/8"

#### **FEATURES**

- 1. Available in Brushed Nickel ONLY
- 2. No Lead Content
- 3. Top Quality Ceramic Cartridge Provides Drip Free and Durable Performance
- 4. Certified with cUPC and AB1953
- 5. Pull Out 2 Function Spray
- 6. User Friendly with 360° Swivel Spout
- 7. Single Hole Mount



### **MODEL K471PC POLISHED CHROME**

### **MODEL K471BN BRUSHED NICKEL**

Faucet Height: 17 1/2" Spout Height: 8 1/4" Spout Reach: 8 1/4" Required Hole

Measurement: 1 %"

#### **FEATURES**

- 1. Available in Brushed Nickel and Polished Chrome
- 2. No Lead Content
- 3. Top Quality Ceramic Cartridge Provides Drip Free and Durable Performance
- 4. Certified with cUPC and AB1953
- 5. Pull Out 2 Function Spray
- 6. User Friendly with 360° Swivel Spout
- 7. Single Hole Mount



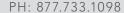
## **MODEL K478PC** POLISHED CHROME

### **MODEL K478BN BRUSHED NICKEL**

Faucet Height: 16-7/16" Spout Height: 8-5/8" Spout Reach: 8-1/2" Required Hole Measurement: 1 % "

- 1. Available in Brushed Nickel and Polished Chrome
- 2. No Lead Content
- 3. Top Quality Ceramic Cartridge Provides Drip Free and Durable Performance
- 4. Certified with cUPC and AB1953
- 5. Pull Out 2 Function Spray
- 6. User Friendly with 360° Swivel
- 7. Single Hole Mount







# Pull Down Kitchen Faucet with 2 Function Spray



## MODEL K474PC POLISHED CHROME

#### **MODEL K474BN**

### **BRUSHED NICKEL**

Faucet Height: 16-1/4" Spout Height: 7 3/4" Spout Reach: 8 1/2" Required Hole Measurement: 1 \%"

#### **FEATURES**

- 1. Available in Brushed Nickel and Polished Chrome
- 2. No Lead Content
- 3. Top Quality Ceramic Cartridge Provides Drip Free and Durable Performance
- 4. Certified with cUPC and AB1953
- 5. Single Hole Mount



## MODEL K475PC

## POLISHED CHROME

## MODEL K475BN

### **BRUSHED NICKEL**

Faucet Height: 16-1/4" Spout Height: 7 3/4" Spout Reach: 8 1/2" Required Hole Measurement: 1 3/8"

#### **FEATURES**

- 1. Available in Brushed Nickel and Polished Chrome
- 2. No Lead Content
- 3. Top Quality Ceramic Cartridge Provides Drip Free and Durable Performance
- 4. Certified with cUPC and AB1953
- 5. Pull Out 2 Function Spray
- 6. User Friendly with 360° Swivel Spout
- 7. Single Hole Mount



## MODEL KB465PC POLISHED CHROME

#### MODEL KB465BN BRUSHED NICKEL

Faucet Height: 12" Spout Height: 8 ½" Spout Reach: 6 ¾"

Required Hole Measurement: 1 3/4"

- 1. Available in Brushed Nickel and Polished Chrome
- 2. No Lead Content
- Top Quality Ceramic Cartridge Provides Drip Free and Durable Performance
- 4. Certified with cUPC and AB1953
- 5. Single Hole Mount





## **THERMOSTATIC & PRESSURE BALANCE SHOWER & TUB FAUCET**

**Triple** Function Shower Valve (Control Water Temperature, Pressure & Volume) The Best & Only One In The World







TPRST12PC (Polished Chrome) **TPRST12BN** (Brushed Nickel)





TPRS13PC (Polished Chrome) TPRS13BN (Brushed Nickel)

#### **FEATURES**

Shower Head: Rain Style

Shower Valve: Best Quality in the World with 1 Degree Temperature Difference.

Combined Thermostatic & Pressure Balance Function

Solid Brass Valve

Spout Tub: Solid Brass

Size:

Shower Arm Length: 12" Shower Head Diameter: 6"

Spout Reach: 5 1/2"







**TPSS-11PC** (Polished Chrome) TPSS-11BN (Brushed Nickel)

### **FEATURES**

Shower Head: Rain Style

Best Quality in the World with 1 Degree Temperature Difference. Shower Valve:

> Combined Thermostatic & Pressure Balance Function Highest Quality Solid Brass Valve with Diverter Function

Hand Spray: Highest Quality Lead Free Solid Brass

Spray Holder: Highest Quality Lead Free Solid Brass

Size:

Shower Arm Length: 12" Shower Head Diameter: 6"

Spout Reach: 5 1/2"





HARDWAR



Show in Polished Chrome

MODEL BHR01-4PC POLISHED CHROME

MODEL BHR01-4BN BRUSHED NICKEL 21" Towel Bar Toilet Paper Holder Robe Hook Towel Ring

#### **FEATURES**

- 1. Sleek Round Design
- 2. High Quality Brass and Stainless Steel Material
- 3. Easy Installation



24" Towel Bar Toilet Paper Holder Robe Hook Towel Ring

#### **FEATURES**

- 1. Modern Square Design
- 2. High Quality Brass and Stainless Steel Material
- 3. Easy Installation



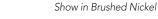
MODEL BHC03-4PC POLISHED CHROME

**BRUSHED NICKEL** 

MODEL BHC03-4BN BRUSHED NICKEL

23 ¼" Towel Bar Toilet paper holder Robe Hook Towel Ring

- 1. Classic Style Design
- 2. High Quality Brass and Stainless Steel Material
- 3. Easy Installation













## WARRANTY

All Apogee sinks carry a limited lifetime warranty for manufacturing defects.

All Apogee faucets carry a 10 year warranty for manufacturing defects.



4580 Roosevelt Rd. | Hillside, IL 60162 | PH: 877.733.1098 | FX: 708.234.1351 email: order@LenovaSinks.com | www.**LenovaSinks**.com

